PoE Extender eco-power100T/R





eco-power100T

eco-power100R

Description:

This is a preliminary specification for "PoE extender over coax" solution. By using novel RF technology, it can extend the transmission distance of power and Ethernet signal up to 200~ 300m over coaxial cable. The PoE power and signal from PoE switch or PoE injector are input into eco-power 100T and converted into coaxial cable. eco-power 100R receives the signal and power from coaxial cable and converts back to PoE interface. This solution allow user to provide 200~300m PoE link by a simple, reliable and cost-effective method.

Specification:

Model Number		eco-power100T	eco-power100R		
Interface		,	,		
Connector	Data + Power Port	1 RJ-45 female connector (IN) (POE in)	1 RJ-45 female connectors (OUT) (POE out)		
	Data+ Power Port	1 F female connector (OUT)	1 F female connector (IN)		
Cable		RG6 video-grade coaxial cable			
Electrical					
Standard		IEEE 802.3af			
Speed		10/100Mbps for full duplexer			
Ethernet Cable		<=2m STP (shielded) cable at eco-power100T <=100m UTP cable at eco-power100R			
Transmission distance		300m @RG6 video-grade coaxial cable 300m coax cable + 100 UTP cable			
Frequency Allocation		0~125MHz			
Power					
Powered by PoE		YES			
Input Operating Voltage		36~57 VDC @ RJ-45 female connector	36~57 VDC @ F female connector		
Output Voltage		36~57 VDC @ F female connector	36~57 VDC @ RJ-45 female connector		
Remote Powering ability			Maximal 15.4W	Cable & power supply dependant	
Power consumption		<=1 W	<=2.5W		
Maximal passing current		1.5 A			
Mechanic	al				

Preliminary

Enclosure material	Aluminur	m alloy			
Mounting	wall mounting available				
Dimension	112 mm x 72mm x 31.5 mm	112 mm x72mm x 31.5 mm	Not include connector		
Environment					
Operating temperature	-10 to +60degree C				

Application:

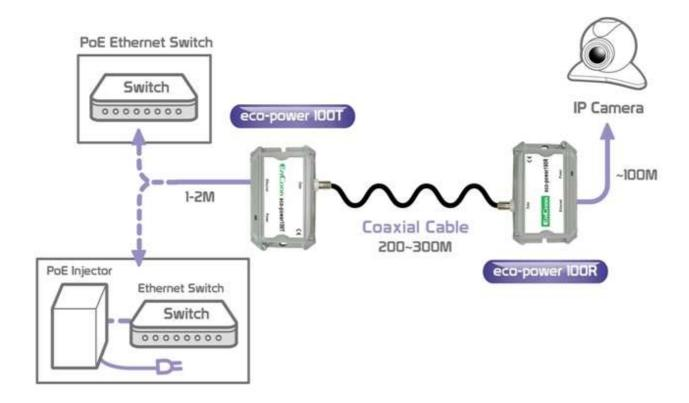
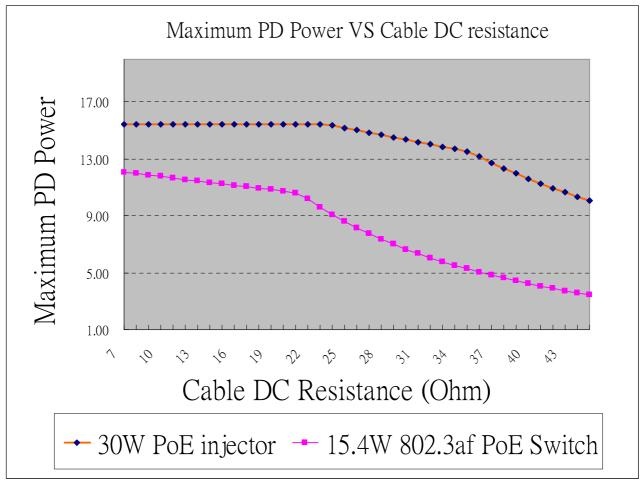
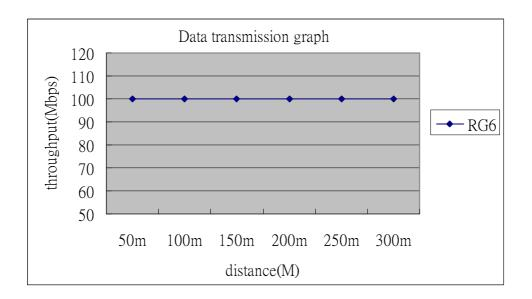


Fig.1 Maximum PD power v.s. cable DC resistance



- 1. 30W PoE injector: PD-7001G 55V, 0.57A
- 2. 15.4W 802.3af SW: standard POE Switch, 48V/375mA.
- 3. Cable DC Resistance = DC Resistance of Cable Inner conductor + DC Resistance of Cable Shield.
- 4. Typically, regular resistance of RG 6 is 13 ohm/100m.
- 5. Typically, regular resistance of RG 59 is 17 ohm/100m.
- 6. Typically, regular resistance of RG11 is 4.9 ohm/100m.
- 7. Resistance of Low resistance RG6 such as WC5CFB16-200H is 3.7 ohm/100m.
- 8. Resistance of Low resistance RG11 such as WC7CFB-A is 2.4 ohm/100m.



Ver. 1.1